

SGRE – Port Requirements

IWEA Autumn Conference – Athlone - October 2019



Siemens Gamesa – Key Facts*



95 GW Globally Installed



+23,000 Employees



€9.1 B Annual Revenue



€10 B
Market Capitalization



€25.1 B Order Book










^{*} End of June 2019

How do we build offshore projects?





Port Facilities – Basic requirements

Area Required – Project Dependant

Main Quay – Water depth 11.5m

Jack-up options – Rock or stone bed

Exclusive rights to quay

General Loading requirement minimum 10t/m²

Tower assembly and tower loading - 20-50t/m²

Warehouse and indoor storage – 600m²

Lighting/Fencing/Security/Waste/Parking/Amenities

RO-RO facilities

25m wide

Limited slope

40t/m² capacity

Other Requirements

No Air Draft restrictions

Sea Access






Hull – Total site 54Ha (133 acres)
















Thank you!

Phone +44 7808 822544

E-Mail <u>raymond.thompson@siemensgamesa.com</u>

